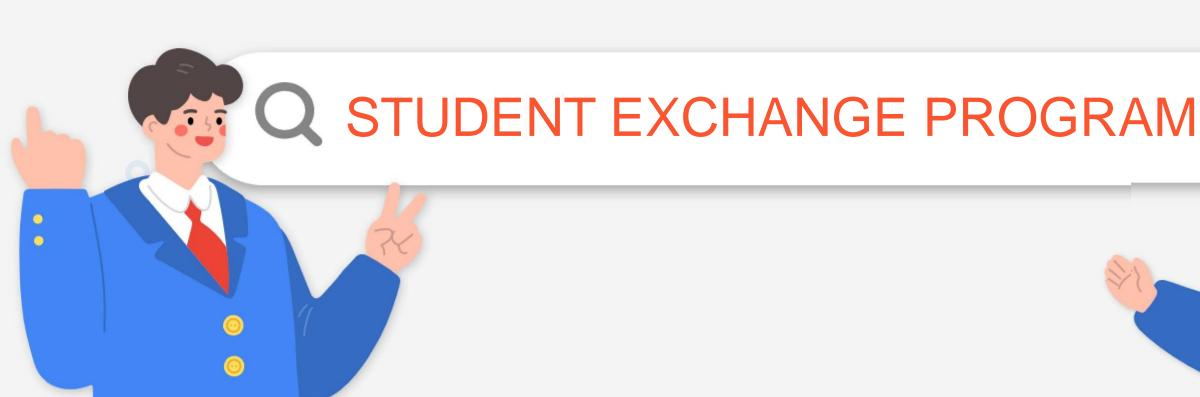
Jos o

UOS ONLINE APPLICATION USER GUIDE for EXCHANGE STUDENTS





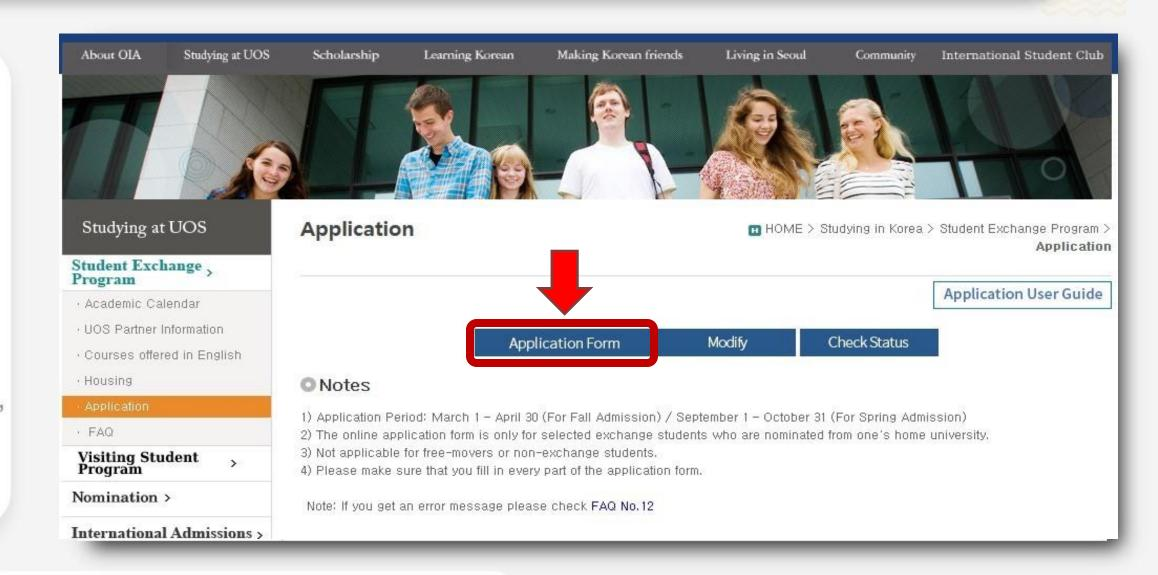


Application Page

Application Form

Please log in with your registered email address and the date of birth by your home university coordinator. If not, please ask your coordinator to submit your nomination immediately.

To be eligible for UOS's Exchange program, you must be nominated by your home university and meet their requirements.



Modify

You can edit your nomination details in the modify button.

Check Status

You may check the status of your online application



Application Page

Application Form

Please log in with your registered email address and the date of birth by your home university coordinator. If not, please ask your coordinator to submit your nomination immediately.

To be eligible for UOS's Exchange program, you must be nominated by your home university and meet their requirements.

About OIA	Studying at UOS	Scholarship	Learning Korean	Making Korean friends	Living in Seoul	Community	International Student Club
Studying at Student Exch Program		Application			■ HOME > S	tudying in Korea	> Student Exchange Program > Application
• Academic Cal							Application User Guide
· UOS Partner li		Student's Ema	ail				
· Courses offer	ed in English	Student's Date of	Birth				ex) Year-Month-Day
· Housing							р
Application							
· FAQ				Cancel	OK		
Visiting Stu Program	dent ,	Note: If you get an e	rror message plea	ase check FAQ No.12			
37							

Modify

You can edit your nomination details in the modify button.

Check Status

You may check the status of your online application

Male Female Gender Year V Month V Day V Date of Birth **Passport Number** passport births Country of Citizenship citizenship Country of Birth Address Email password password password Check password Check Telephone Number (Home) (e.g. Country code - city code - telephone number ex) 82-2-64906665 mobile Telephone Number (e.g. Country code - city code - telephone number ex) 82-2-64906665



Please use
ONLY ENGLISH
ALPAHBET
not any special
characters.



 Ome country
 guardian_country

 Name
 guardian_family_name
 guardian_given_name

 Phone Number
 guardian_tel
 (e.g. Country code - city code - telephone number ex) 82-2-64906665

 Relationship
 guardian_relationship



For emergency situation, please enter your guardian's information.



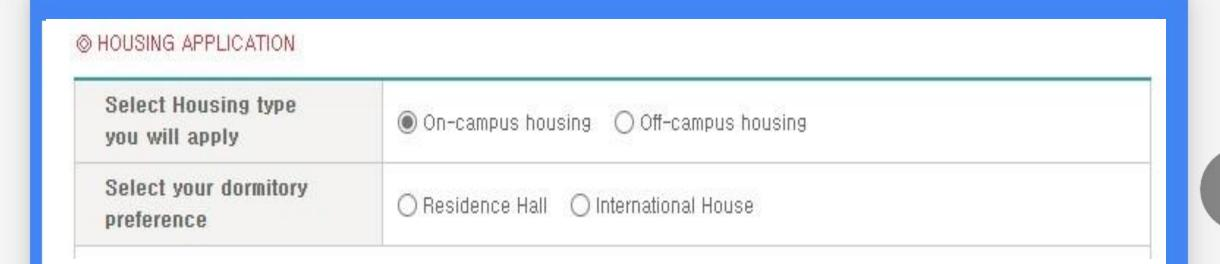
Home University			
Present Major	Korean		
Number of years	2		
Level of Study	Undergraduate Postgraduate		
(Undergraduate) Subject Yo	u Intend to Study		
Korean Language and Lit	erature		
Planned Duration of Study	1 semester		
	Spring (March ~ June)		
Starting Semester	2024		



The Department/major at UOS will be determined by one's major academic fields of study at home university.

Your assgined department/ major at UOS will be stated o n the Acceptance Letter







UOS has two type of on-campus housing.

The related information can be found at 'Housing' at our website.



○ TO BE SUBMITTED WITH THIS APPLICATION

Official Academic Transcript

-If the transcripts are not in English, an official English translation is needed.

-The file must be in PDF.

-The file name must match this format, "Academic Transcript (your name)"

E.g. Academic Transcript (Seoul LEE).pdf

* The file size is max 5MB.

파일 선택 선택된 파일 없음

ID photo

- A photo for use on your UOS Student ID Card.
- Applicants should be facing forward and must not be wearing any hats, masks, or sunglasses.
- A photo taken within the past six months is preferable.
- The file must be in jpg, jpeg, pjpeg, bmp, png or gif format2. JPG
- The file name must match this format, "ID Photo (your name)"

E.g. ID Photo (Seoul LEE).jpeg

* The file size is max 5MB.

파일 선택 선택된 파일 없음

* This photo will be used for your UOS student ID card as well

Copy of Passport (Identification page)

- Passport with at least 6 months remainder validity
- The file must be in PDF
- The file name must match this format, "Copy of Passport (your name)"

E.g. Copy of Passport (Seoul LEE).pdf

* The file size is max 5MB.

파일 선택 선택된 파일 없음



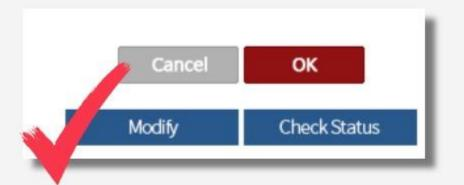
Submit 3 Required Documents



- 2) ID photo
- 3) Copy od Passport







02 Being reviewed

Your application has been accepted and is thoroughly being reviewed.

60%

After you've submitted an application, you can edit your information or replace the attachments upon request by Int'l office.

01 Sent

Your application has been successfully submitted

30%

'UOS' Application Process 03 Admitted

80%





You can easily check the status of your application at CHECK STATUS.

'UOS'

Application Process

02) Being reviewed

Your application has been accepted and is thoroughly being reviewed.

60%

Your application is completed.

01) Sent

30%

03) Admitted

80%

04) Download admission package

100%

Upon completion of the review of an application by Int'l office, you can download your admission package on CHECK STATUS.



We appreciate your interests in UOS and look forward to receiving your application. If you have any questions about the process, please contact exchangein@uos.ac.kr.